School Bus Safety Activity Book

Inside Activities:

- Unscramble School Bus Words
- School Bus Rules Cross Word
- Missing Letter School Bus Safety Words
- Hidden School Bus Words
- Hidden Mistakes
- Coloring Pages
- Color by Number
- Craft Idea







Dear Teachers and Parents:

We, at PennDOT, take very seriously our role in ensuring the safety of your children as they travel to and from school. We work with school districts and their transportation providers to deliver school bus services that have student safety as the No. 1 priority. This partnership yields a high degree of safety for children on school buses. Still, especially when students leave the confines of the bus, we see children injured and just one such incident is one too many.

For our part, PennDOT requires school bus drivers to retest and retrain every four years in order to maintain their certification. Each October, during National School Bus Safety Week, PennDOT organizes "Operation Safe Stop." This is a public awareness campaign to educate the motoring public that passing a stopped school bus is both dangerous and illegal. For your part, you can help by making sure your children and students know basic school bus safety rules. Here are some points to stress to them when you discuss being safe while going to and from the School Bus stop and while on the bus:

- 1. Be on time.
- 2. Never run to or from the bus.
- 3. Stand back from the curb.
- 4. Don't push or shove.
- 5. Stay in your seat.
- 6. Don't yell or shout.
- 7. Always obey the driver.
- 8. If you must cross the street, always do so at least 10 feet in front of the bus.
- 9. Never crawl under a school bus and never try to pick up a dropped article near the bus.

This activity book covers these safety rules and we hope your children will find it fun to use as they learn its important messages.

Sincerely,

Kara N. Templeton, Director Bureau of Driver Licensing


Fun School Bus Facts

- Most school bus seats are 39 inches wide.
- There are approximately 450,000 public school buses within the United States.
- U.S. students get on and off a school bus 20 billion times each school year.
- The first form of transportation for school students was a horse drawn wagon, which was borrowed from local farmers.
- The basic design of the Large Yellow Bus has not been changed since 1977.



School Bus Rules Crossword

Use the word bank to answer the questions and fill in the School Bus Rules on the crossword below.



WORD BANK
ARMS
BUS
FEET
HANDS
LISTEN
PUSH
RUN
SHOVE
SIT
STREET
TIME
CRAWL

ACROSS/DOWN

1 & 2.	Don't (1)	or (2)	while getting on the bus.
9 & 10.	Don't put (9)	or (10)	out of the bus window.


ACROSS

- 3. Never _ _ _ under the school bus.
- 6. Look both ways before crossing the _____.11. Always cross at least ten ____ in front of the bus.
- 12. Wait until the _ _ _ stops to get off.

DOWN

- 4. Never to or from the bus.
- 5. It is important to _____ to the school bus driver.
- 7. Always be on _ _ _ for the school bus.
- 8. Always _ _ _ in your assigned seat.







A school bus is made of many parts. Some of the school bus parts are listed below. Can you find these words in the puzzle below? They can be spelled across, backwards diagonal, or they might be up or down.

DRIVER	LIGHTS	SEAT	TIRES
DOOR	MIRRORS	STEPS	YELLOW
EXIT	MOTOR	STOP SIGN	WHEEL
BUMPER	QUIET	STUDENTS	WINDOW

N	Υ	U	J	Q	М	Υ	N	М	K	С	S	S	D
S	G	J	Р	Q	Α	R	S	S	Ε	Α	Т	F	Χ
R	Ν	I	Н	F	Ε	W	W	Ο	1	U	Ν	Т	М
Е	Ο	Т	S	V	Ν	L	Т	W	S	M	Ε	1	Ο
Υ	D	Т	1	Р	В	U	M	Р	Ε	R	D	K	В
Н	L	R	Ο	Χ	Ο	U	W	M	G	V	U	Χ	G
X	D	I	Т	M	Υ	Т	G	Н	Т	W	Т	M	V
Т	Z	I	G	Е	Z	U	S	Н	Ε	M	S	1	Ο
L	Χ	M	L	Н	Р	K	R	W	I	Ε	Ν	R	D
Ε	Q	L	Χ	S	Т	F	С	S	U	0	L	R	Ο
W	1	Ν	D	Ο	W	S	Р	Ε	Q	Υ	Р	Ο	Ο
J	Α	Z	Ε	-1	Z	Ε	Т	1	R	Ε	S	R	R
Α	Т	V	Т	Υ	Т	D	G	В	R	K	R	S	Р
R	Т	0	0	S	С	Υ	Ε	L	L	0	W	I	0

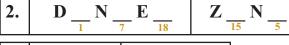
Coloring Page Always obey the crossing guard.

School Bus Safety Words

Fill in the missing letters to spell the school bus safety words and message.

 <u>A</u>	B 2	<u>C</u> 3				G 7	H 8	<u>I</u> 9	J 10	K 11		M 13
 N 14	0 15	P 16	Q 17	R 18	S 19	T 20	<u>U</u> 21			X 24	Y 25	Z 26





6.
$$N_{\frac{5}{5}}V_{\frac{5}{5}}R$$
 $R_{\frac{21}{21}}N$

7.
$$E_{\frac{13}{13}}E_{\frac{18}{18}}G_{\frac{5}{5}}N_{\frac{3}{3}}Y$$
 $D_{\frac{15}{15}}O_{\frac{18}{18}}$

Goloring Page



Always obey the school bus driver.

Unscramble the School Bus Words

Use the word bank to unscramble the ten words below.

AISLE

BUS STOP

DANGER ZONE BUS DRIVER **STUDENTS** SCHOOL YELLOW EMERGENCY DOOR 1. SOLCHO_____ 2. UDTSNEST _____ 3. SUB TPOS _____ 4. USB REIVRD 5. WLEOLY____ 6. OPTS INGS 7. GRENAD NEOZ _____ 8. MCYGERENE RODO_____ 9. SLEIA _____ 10. GTHILS_____

EYE CONTACT

LIGHTS

STAY SEATED

STOP SIGN

11. YATS AETDES _____

12. YEE NTOCATC_____




- Always wait for the bus in a single line.
- When getting on the bus, stay away from the danger zone, make eye contact with the bus driver, and wait for the driver's signal. Board the bus one at a time.
- On't push or shove to get on or off the bus.




ANSWER KEY

Page 2 School Bus Rules Crossword



Page 4
Hidden School Bus Words



Page 6 School Bus Safety Words

- 1. DON'T PUSH AND SHOVE
- 2. DANGER ZONE
- 3. BUS STOP
- 4. RED LIGHTS
- 5. FRONT BUMPER
- 6. NEVER RUN
- 7. EMERGENCY DOOR
- 8. SPEAK QUIETLY
- 9. FOLLOW THE BUS RULES

YOU ARE IN THE MOST DANGEROUS ZONE WHEN GETTING ON AND OFF THE SCHOOL BUS.

Page 8

Unscramble the School Bus Words

- 1. SCHOOL
- 2. STUDENTS
- 3. BUS STOP
- 4. BUS DRIVER
- 5. YELLOW
- 6. STOP SIGN
- 7. DANGER ZONE
- 8. EMERGENCY DOOR
- 9. AISLE
- 10. LIGHTS
- 11. STAY SEATED
- 12. EYE CONTACT

PA Department of Transportation Special Driver Programs Bureau of Driver Licensing PO Box 68684 **Harrisburg, PA 17106-8684** www.dmv.pa.gov email: RA-pdschoolbushelp@pa.gov